Becoming Para Ready: A resource to help club and school athletics programs support more effective integration



THE STEADWARD CENTRE UNIVERSITY OF ALBERTA

CONTENTS







INTRODUCTION	1
--------------	---

PART 1: PARA READINESS	2
What is Para Athletics ?	3
Para Athletics Participation in Alberta	3
What is Integration in Para Athletics ?	4
What is Being Para Ready?	5
Barriers Preventing Para Readiness	6

PART 2: BECOMING A PARA READY PROGRAM





The Nine P's of a Para Ready Program Infographic
colour version
reader-friendly version 9
Take the Para Ready Challenge! 10
PART 3: ALBERTA PARA PROGRAMS IN ACTION
An Integrated Approach to Para Programming:
Calgary Track and Field Athletic Association
A Partnership Approach to Para Programming:
Steadward Bears Para Athletics Team
Table #1 The Para Ready Checklist
Alberta Para Athletics Network Map
Join the "Para Athletics Program Connect"

INTRODUCTION




The goal of this resource is to help clubs and schools move from wanting to be more inclusive to knowing "how" to be inclusive.



1

While athletics is a highly inclusive sport that offers opportunities for almost all athletes to play, more often than not, only para athletes who can be most easily accommodated actually get to play. This is largely because athletics programs don't have the **capacity**, knowledge, and confidence to support all para athletes. In addition, there is a lot of confusion about what the integration policy is and what integration looks like or can look like at the grassroots level.

This resource has been **created for**



school and club sport administrators, coaches, and policy makers. It is meant to introduce what being para ready means and the many ways it can be achieved.

This resource is an **important first step** to increase participation in para athletics.

PART 1

PARA READINESS



WHAT IS PARA ATHLETICS?

Para Athletics has been part of the Paralympic Games since 1960. There are a wide range of events open to both genders, in every disability group, such as visual impairment, cerebral palsy, intellectual, amputee, and spinal cord injuries.

For more information about the sport's history, the events, classification and equipment used, check out the World Para Athletics page <u>HERE</u>, and Athletics Canada's page <u>HERE</u>.

PARA ATHLETICS PARTICIPATION IN ALBERTA

Popula b n of Ab erta 4,067,175

Ab erta ns what a Dis aby 15% or 610,076



There were 765 entries in the 2019 Alberta Indoor **Track Championships**

5 Athletes registered in para athletics events

~0.6% of all athletes at the event were para athletes

3

Roughly 3% of Canadians with disabilities regularly participate in sport

Of the 39 Registered Athletics programs in Alberta, only 2 explicitly state they support para programming - one in Edmonton and one in Calgary*



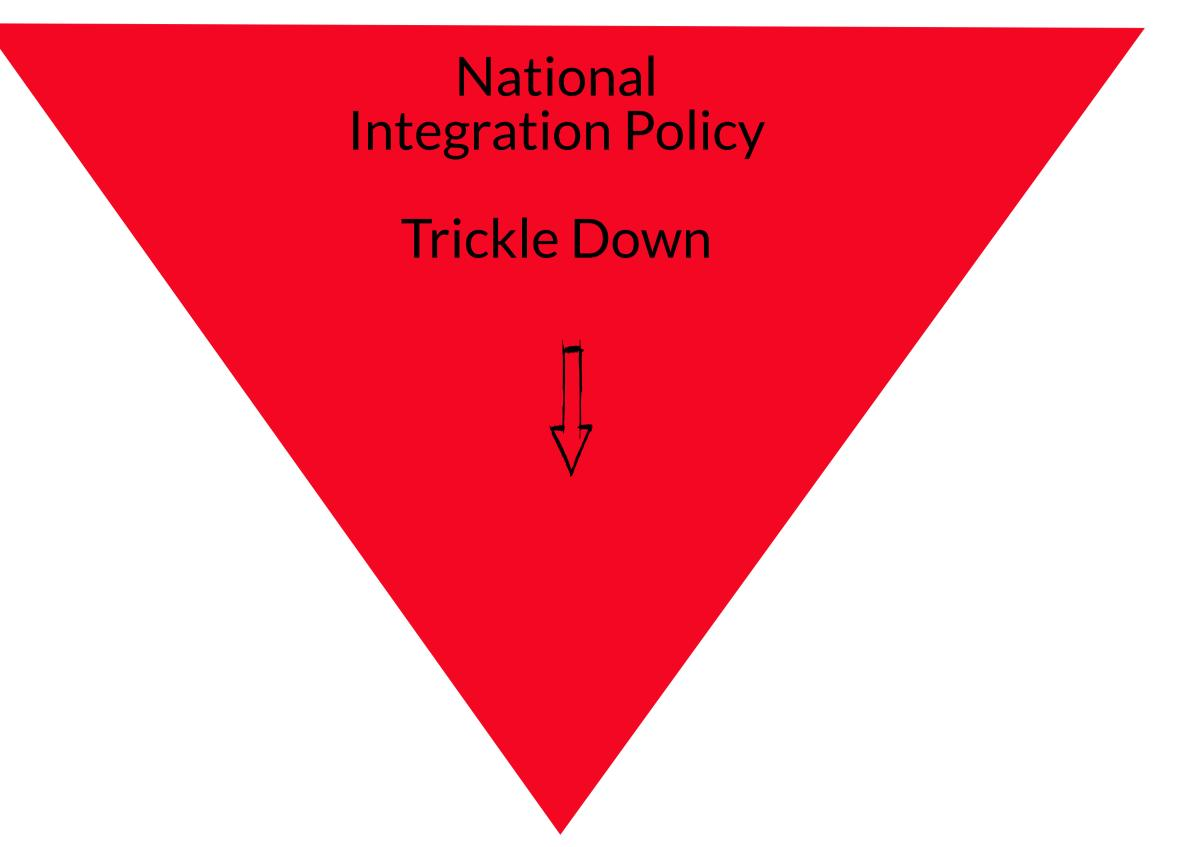
5% of all Athletics programs in Alberta offer para programming

* Some Alberta athletics programs might have individuals training within the program but they are not recognized online as offering a para program

WHAT IS INTEGRATION IN PARA ATHLETICS?

Integration is the process of combining or bringing together two things to create a whole. Integration in athletics brings para athletes into already established mainstream athletics programs. Integration policy was initiated in 1997 as a top-down approach to integration that started with Athletics Canada (national level organization) and was meant to trickle down to the program level so that all


Top-Down Approach



athletics programs across Canada would be fully integrated to support all para athletes. Without widely available funding and supports, this approach has not been highly successful.

> Research has shown that integration is not happening effectively at the program level. That is, there are **still a** number of barriers in programs that are limiting their ability to include all para athletes. Moreover, confusion about what integration means and looks like makes it hard to know which programs can support para programming and to what degree.

This resource takes a **bottom-up approach** to integration to help build para capacity in athletics by giving programs the tools and



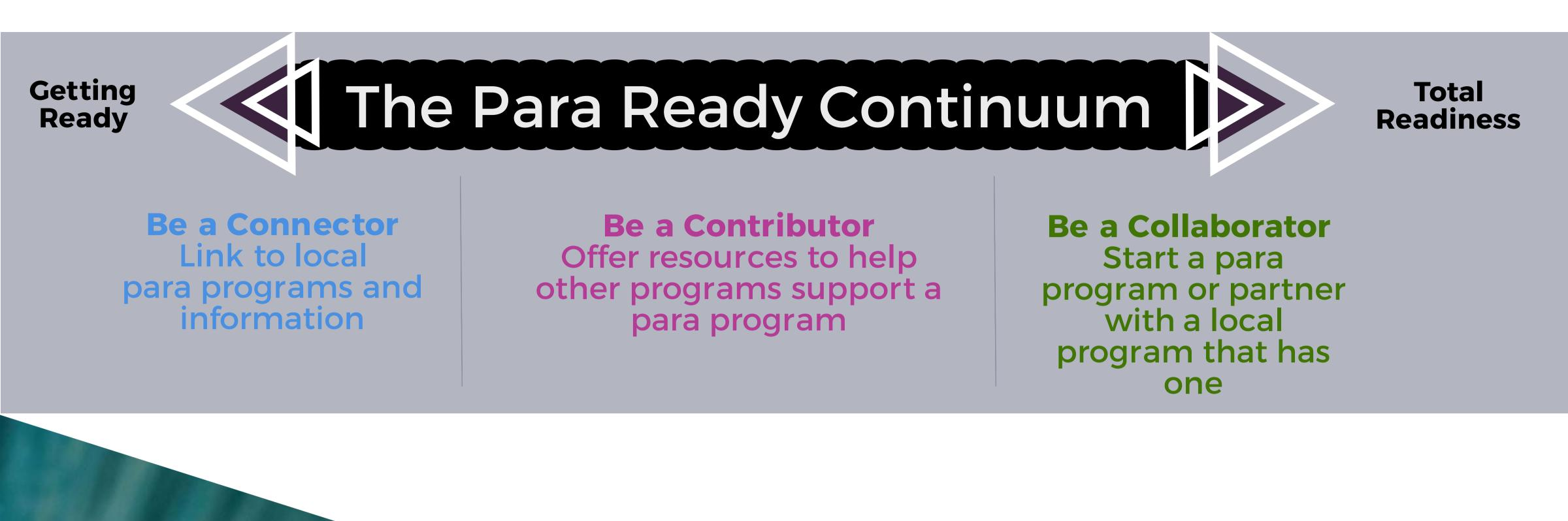
supports to be able to better support para athletes with strong policies and programming.

Provide Tools and Supports to **Build Capacity**

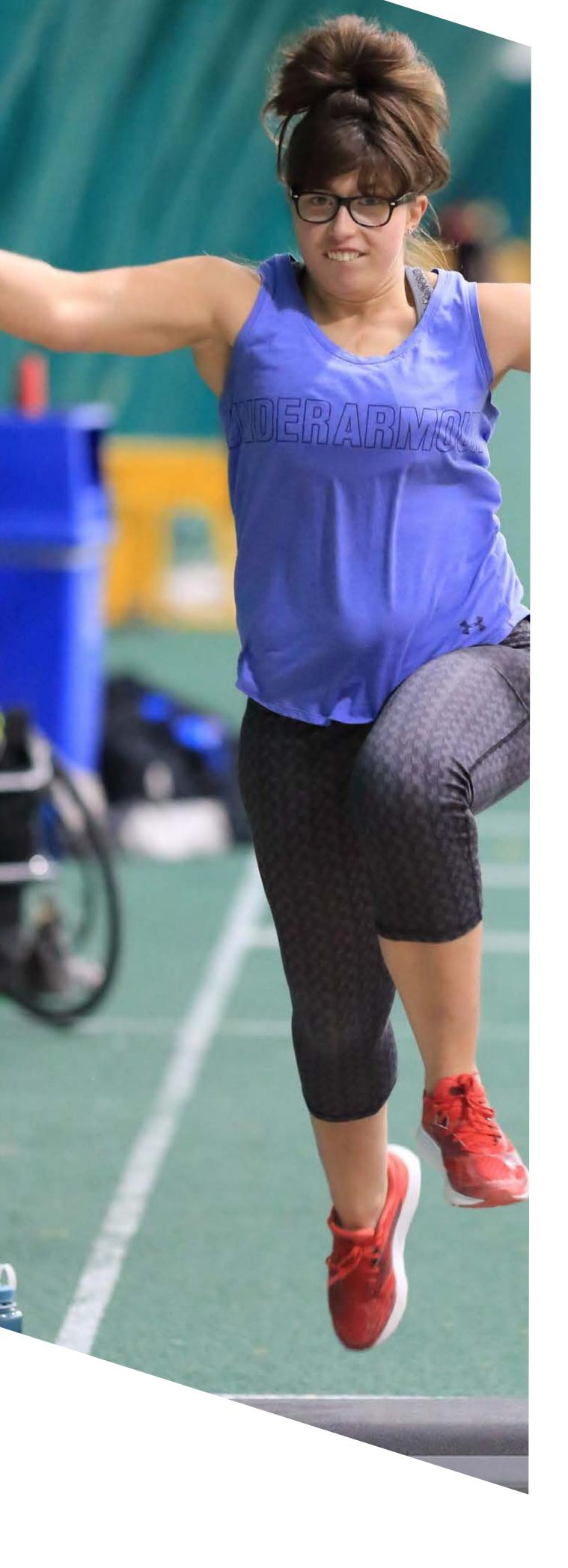
Bottom-Up Approach

4

WHAT IS BEING "PARA READY"?



This resource is meant to serve as a starting point to help athletics program administrators and coaches support the quality participation of more para athletes by becoming **Para Ready**.



Para readiness has been adapted from two concepts used in the sport management literature. These are organizational readiness and capacity building. Organizational readiness refers to an organization's shared beliefs, capability, and commitment to implementing organizational level changes. Capacity building in sport refers to an organization's ability to draw upon and use their resources, such as people, networks, relationships, infrastructure, and knowledge.

Para ready means your club or school program is prepared to support para athletes in some way. To do this, your program needs to have all the necessary tools in place to support all para athletes.

It's important to note that to be para ready doesn't mean that a program needs to start a para program. Instead, programs can be para ready by either **providing programming or connecting to those programs that do!**

5

BARRIERS PREVENTING PARA READINESS

Research has identified the following as barriers that prevent people with a disability from participating in parasport. Note that this is a comprehensive list of all barriers that might prevent participation. Programs are not expected to attend to each one individually. Many of these barriers can be addressed through making small changes discussed later in this document.

Barriers in Promotion

According to the most recent <u>Long-term Development in</u> <u>Sport and Physical Activity</u> <u>Framework</u>, awareness is a key barrier for all participants, but this has been found to be especially important for people with a disability.

Barriers in Programs

• Cost

- Accessibility of track facility
- Nearby public transportation options
- Coach attitude and confidence

Barriers to Building Program Capacity

- Availability of interested coaches
- No budget for Para Coach
- Education
- Volunteer support

Barriers include:

- Program awareness on website
- Inaccessible social media and email communications
- Inaccessible websites
- Incomplete information e.g., is the facility accessible? What accessible features are available?
- Limited communication between healthcare professionals, support workers, parents, coaches and athletes

- Knowledge of disability
- Equipment, especially for wheelchair athletes
- Some athletes require greater ratio of coaches or volunteers to athlete (e.g., athletes experiencing autism)
- No local disability sport organization (e.g., The Steadward Centre) for disability support



PART 2

BECOMING A PARA READY PROGRAM



THE NINE P'S OF A PARA READY PROGRAM

The key to becomin g para ready is to prepare before an athle te contacts your program. You need to say that your program is well omin g to all and als o say how.

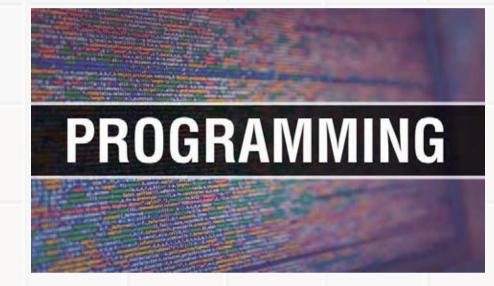


PROACTIVE

PROMOTION

Have a pot y, statement, or commt ment on your webst e that says you are n clu sive to the athle tes you are able to n clu de. Ensure all promotions and messaging about program activities is accessed and uses in clu sive and appropriate anguage.

Inclu de at le ast these key points: Accessbt y Information; Local Transportation Options; Parking; Specialz ed Equip ment Avala ble; Level of Chale nge; and Coach Certfic ation.



PEOPL

Consid er what equip ment you need and f your programmin g wl be fuly in tegrated or segregated. To e arn more about the in clu sign spectrum <u>CLICK HERE.</u>

Find the coach (es) who wl champon your para program and provide them wt h PARA coach education.

Place

Ensure your home and away track fact is a are fully accessed is to all disable y groups, not just those competing in a wheele hair.

Not all para athe tes wi become Paraly mpa ns!

Athe tes wl enter the sport at df ferent moments ab ng ther pathway, so programs need to adjust expectations and programming accordingly.

ΓΑΙΠΥΑΙ



Research has d entf e d cost as a key barre r to parte p ato n for peope wt h a ds abt y.

Partnership

Deveb p (in)formal partnership s wt h b cal and provin cial dis abt y sport organiz ations.

Brag h to you by

THE STEADWARD CENTRE

For more detailed information about each of the P's, refer to "The Para Ready Checklist".

Full report is available at www.ualberta.ca/steadward-centre

THE NINE P'S OF A PARA READY PROGRAM

Po active	The key to becomn g para ready is to prepare before an athe te contacts your program. You need to say that your program is web omn g to al and als o say how.
Pö cy	Have a pot y, statement, or commt ment on your webst e that says you are in clu sive to the athle tes you are able to in clu de.
	Ensure al promotò ns and messagin g about program activ t è s is accessb e and uses in clu siv e and appropria te la nguage.
Pombion	Inclu de at le ast these key poin ts: Accessb t y Information; Local Transportation Options; Parking; Specialze ed Equip ment Avala ble; Level of Chale nge; and Coach Certfic ation.

Po gramming	Consid er what equip ment you need and f your programming wle be fuly in tegrated or segregated. To le arn more about the in clu sion spectrum <u>CLICK HERE.</u>
Pep le	Find the coach(es) who wi champo n your para program and provid e them wt h PARA coach educato n.
Pace	Ensure your home and away track fact ie's are fuly accessble to all dis abt y groups, not just those competing in a wheet hair .
Pathway	Not all para athe tes wi become Paraly mpa ns! Athe tes wi enter the sport at df ferent moments ab ng their pathway, so programs need to adjust expectations and programming accordingly .

Ft e

Research has d entf e d cost as a key barre r to parte p ato n for peope wt h a ds abt y.

Partnership

Deveb p (in)formal partnership s with b cal and provincial disabit y sport organizations.

Brag h to you by

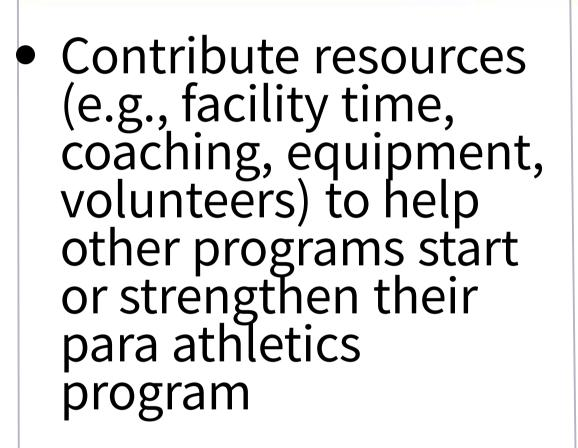


For more detailed information about each of the P's, refer to "The Para Ready Checklist".

Full report is available at www.ualberta.ca/steadward-centre


Take the Para Ready Challenge!





- Link to other programs information on their website and devise a referral system
- Have a clear pathway on their website for potential athletes to access general para athletics information

- Currently have para program, and are willing to collaborate with other programs to help develop theirs
- Link to all key information on their website
- Have a clear pathway on their website for potential athletes to access general para athletics information
- Not able to start a new para program, however, can research where the closest para athletics programs are and reach out to them
- Link to other programs information on the closest para program on their website and devise a referral system
- Have a clear pathway on their website for potential athletes to access general para athletics information



Contact the <u>Steadward Centre</u> for individual program support. Share with us on <u>Instagram</u> or <u>Facebook</u> how your program is para ready.



PART 3

ALBERTA PARA READY PROGRAMS IN ACTION!



11

This section provides an overview of two athletics programs structures in Alberta who both support para athletics programming. Note that each program uses a different approach to para athletics inclusion.

This resource is not saying one is better than the other. Instead, they both aim to serve different athletes. The data for this section came from websites and personal contact with the Head para coaches and para athletes from each of the programs.


An Integrated Approach to Para Programming Calgary Track and Field Athletic Association (CALTAF)

Calgary, Alberta <u>@caltaf</u>



Founded in 1958, the <u>Calgary Track and Field Athletic Association</u> (CALTAF) is a track and field club based in Calgary, Alberta. CALTAF is a well established organization which provides facilities, training programs, competition, and leadership to promote personal development and excellence in athletes, coaches and officials for the betterment of track and field in Calgary.

The Head Coach started the para athletics program while she was already coaching in the CALTAF club. Therefore, the para athletics program is fully embedded within the power and speed events group (i.e., throws, jumps, sprints) that the Head Coach coaches. The program has limited support from additional volunteers, which means they are not always able to support para athletes who might require a high ratio of coach/volunteer to athlete. On that note, the club has taken a more high performance para focus with few developmental athletes. Able-bodied and para athletes train together at the same time as one group, however, they attend different track meets. Also, there can be differences in recovery between repetitions and the type of implement used.



Who's in the program?

- 10 athletes including:
 - 2 seated throwers
 - 8 ambulatory athletes competing in throws and sprints (multiple sclerosis, 2 x amputee, hemiplegia, cerebral palsy, 3 x little people)

Who is supporting the training practices?

- 1 Head Coach
- 2 Assistant Coaches

What are the key community connections?

- Athletics Canada
- Athletics Alberta

What is shared with mainstream group?

Facility space and booking support
Training times
Coaching and training
Athlete administration (e.g., competition registration)
All coaches' technical expertise

Athlete advice!

This athlete has been competing in para athletics for over a decade and represented Canada at the Paralympic Games 2016 in Rio.

- "Coaches think integration of para athletics into your club is much more complicated than it really is!"
- Integration has been smooth for this athlete since her disability group is "considered closest to an ablebodied category"
 - But the athlete recognizes that integration can be different for other groups, such as those competing in wheelchairs
- CALTAF is a big club that has made a strong commitment to open the club to ALL athletes, which can be seen and felt at all training practices
- "We all want to get better, and we all wear the same jersey!"

What is not shared with mainstream group?

• Events

What's unique?

- Para is fully integrated into an already established training group in the club
- Little support from local disability organizations
- Head coach has taken the lead to champion para integration within the club with lots of self-driven learning and co-creation of practices with para athletes

About the coach!

- Is a teacher who has years of experience in track as a former athlete and a high performance coach
- Was approached by a para athlete to start coaching
 Worked very closely with the athlete to educate herself on how to coach para throwing
 Most of the coach's para learning has been self-taught and experimental
 Coaches athletes in all power and speed event groups
 Open to connecting and answering any questions in para athletics' community of practice facebook group

 "Coaches need to recognize that personal bests and improvements can look different and happen on different timelines for everyone"

Coach's tips for mainstream athletics programs

- 1. It is much easier to fully integrate para athletes into track and field events that are done individually, such as throwing and jumping events, because athletes can be coached one at a time making them easier to give personalized feedback
- 2. "It's important to always call track meet directors ahead of time to make sure they can accommodate all your athletes"
- 3. For athletes wanting to compete, research the ins and outs of the classification process found <u>HERE</u>
- 4. "Use your connections in the track world (e.g., other coaches, administrators) to let them know you are open to coaching para athletes"
- 5. "Coaches need to educate themselves on the rules

Click <u>HERE</u> to access and join the group!

for each event as this can vary by disability group within the same event"

- 6. "Coaches need to be motivated and open minded enough to seek out support when needed; it won't come to them!"
- 7. "For full integration in club, all coaches need to have effective communication and be open to change"




A Partnership Approach to Para Programming

Steadward Bears Para Athletics Team (with the Green and Gold Track and Field Club)

Edmonton, Alberta <u>@steadwardcentre</u>








The <u>Steadward Bears Para Athletics Team</u>, based in Edmonton, trains as a segregated program with its own head coach. The group practices at the same location as the mainstream athletics program (Green and Gold Track and Field Club) except during different training times. The program is almost entirely segregated for logistical and safety concerns - some of the athletes require additional support and it can be difficult to safely integrate wheelchair racers with sprinters on the track. In addition, the para program only has a few high performance-minded athletes and tends to cater to developmental and recreational focused athletes.

The <u>Green and Gold Athletics Club</u> is an athletics club based at the University of Alberta, within the Golden Bears and Pandas Athletics and the Faculty of Kinesiology, Sport, and Recreation. The club provides intentional and purposely designed developmental and high performance opportunities for athletes, coaches, officials, and volunteers via training, competition, and educational platforms. The club has partnered with the Steadward Centre to offer para athletics as one of its core programs since 2016.



Who's in the program?

• 12 athletes including: 4 wheelchair racers 3 sprinters (2 x visual disability, 1 amputee) 5 sprinters, throwers, and long distance runners with an intellectual disability

Who is supporting the training practices?

- 1 Head Para Athletics Coach
- 4-6 regular volunteers

What are the key community connections?

- Athletics Alberta
- Special Olympics Edmonton
 - Athlete recruiting and extra training
- Wheelchair Sports Alberta
 - Grants and equipment
- Capital City Track Club
 - Coaching and technical support

Athlete advice!

This athlete started swimming with The Steadward Centre, heard about track through swim coach, and has competed in para swimming, handcycling, wheelchair racing and is now combining all these as she trains for para triathlon events!

- Equipment is key
 - "It is so aggravating to deal with equipment that doesn't fit or to wait for equipment. Ask to see if they have the right equipment for you."
- It can be overwhelming to figure out which track meets have para athletics events
 - "Ask to make sure the meet is accessible and they can have the event you want"
- It can also be hard to find people to compete against
 - Connect with people you know and encourage them to start racing too!

Coach's tips for mainstream athletics programs

What is shared with mainstream group?

• Facility space and booking support

What is not shared with mainstream group?

- Athlete administration (e.g., competition registration)
- Coaching and training
- Coach education
- Event travel and organization

What's unique?

- The Steadward Centre partnered with an already established athletics club
- The partnership is critical for para athletes to access world-class track facilities during weekdays

About the coach!

- Is a former varsity track athlete who started as a volunteer with The Steadward Centre
- Coaches athletes in all para athletics events
- Has a background in adapted physical activity
- Open to connecting and answering any questions in para

- 1. "Seek out someone who does para athletics coaching to connect with"
- 2. "Do your homework to find out who has what equipment 'before' you need it"
- 3. Take <u>"Coaching Athletes with a Disability</u>" course for basic overview of disability groups

4. "The program could not run without a number of volunteers"

a. Best ratio of volunteers to athletes is **1:2 or 1:3** (depending on the needs of athletes)

- 5. Be open to learn from your athletes and change your typical practices
- 6. "Don't be overly diagnosis focused...individuals with similar diagnosis on paper can have very different levels of ability and body mechanics"
- 7. "Integration is great, but for some athletes, segregation works best"

a. Ideally have integrated and segregated training options for athletes to choose from

8. Be proactive - "Sometimes you need to call ahead to educate

athletics' community of practice facebook group

Click <u>HERE</u> to access and join the group!

race directors about what your athletes need to compete"

9. Programs should find out what disability organizations (not only sport) are in the community and connect with them about their para program (see page 17 for a graphic of some organizations)




TABLE #1: The Para Ready Checklist

Re ase rem by er this checklist represents the "gold standard" of what a para ready program might look like. Programs are not expected to p lem nt all the parameters below. Instead, use the information below to understand how you could begin moving towards improving your prg ram inclus b and accessibility fo para athletes.

first P is fo P oact e, an overarch ng philosophy. Show a readiness to include all para athletes.

The P	Subcategory	Example s
P b icy	Para Ready Inclusion 6 mmitment Statement	 Have a para inclusion statement (i.e., a public record that expresses the program's dedication to para inclusion) on your website saying that you are committed to providing programming or connecting in some way
		 You must say 'how' you will do this Can be short or long e.g., Joe's Track Club is committed to providing athletics programming for all athletes
Pion io.	Website A cessibility	 with a disability in our community (short version) Check your website to make sure it meets accessibility requirements (i.e., all pictures have alt text, Click <u>HERE</u> to find out more about creating an accessible website
	Key 6 ntent	 Make sure it is clear on your website that you support a para athletics program Be clear about which disability groups your program is capable of coaching At minimum, provide information about: available equipment; cost of program; practice times; coach qualifications; accessible facility features
	Social Media and En ails	 Ensure all social media posts are easy to understand for your target audience Click <u>HERE</u> to find out more about inclusive communications and language
		 Use images that promote inclusion by showing all the diverse athletes involved in your program (click <u>HERE</u> for more information)
	A areness	• Implement strategies to attract new athletes (e.g., try-it days, practice observations, meet the coach nights)
Pg ramming	A cess to E uipment	 Program has (or has access to) affordable (rental) equipment for all athletes Administrators are knowledgeable of grants available for para athletes Space is available for equipment storage Equipment is appropriately sized and up-to-date
	Ratio (coach/athlete)	 Ratio will vary depending on athlete make-up In general, persons with intellectual disabilities, such as autism, require more support (approx. 1:1 or 1:2) Person(s) who compete in wheelchairs might not need full support (approx. 1:5)
	Modifications	 Opportunities for AWD to modify their practice to meet their unique needs
	Level of Integration	 Program has different integration options Athletes have the choice to be fully integrated with able-bodied peers, partially integrated, or segregated
	Practice 6 -design	 Uses athlete-centred coaching to co-design practices with participants Carefully consult with each athlete to accommodate skill level Try and facilitate athlete decision making and engagement in the entire process. Click <u>HERE</u> to learn about the STEP model (Space, Task, Equipment, People) for practice adaptations
	Tracking Improvement	 Develops appropriate benchmarks to record athlete progress Coach provides athlete with continuous feedback on personal progress
Pep le	6 ach El ucation	 Coach(es) have taken <u>coaching athletes with a disability</u> Coach has opened up lines of communication with an experienced para athletics coach (see next section for coach details)
Pace	Facility 🖨 cessibility	 Smooth surfaces to easily access track and field structures are present Building is equipped with ramps and/or elevators Consider making a video or taking pictures of your track to show accessible features (e.g., ramp, surfaces, equipment, washrooms, etc) Click <u>HERE</u> to find out more information on building accessibility
	6 mpetition Track & cess	 Research the accessibility of track facilities where your program competes
	Washrooms	 All washrooms and change rooms are wheelchair accessible Wide entrances and access features (Click <u>HERE</u> for more information on access to sporting facilities
	Public Transit	 Bus stops are located close to track facility A second bla membring is subjected.
	Parking	 Accessible parking is available Every track is different!
	Planning	 When travel to a competition prepare yourself and athletes for transportation barriers and accessibility of new venue
Pathway	Unique Pathway	 Ensure athlete have support to pursue their individual pathway, whether it be development, competitive or a mix of both
	C assification	 Athletes get to practice with other athletes of similar abilities (when applicable) Classification opportunities are available (when applicable) Contact Athletics Alberta <u>HERE</u> to find classiers in your area
	Board Member	 AWD have the opportunity to have a member as part of the board to ensure continued para inclusion in all facets of the program
	Support Team Involvement	 Support team has the opportunity to get involved with on committees (e.g., fundraising) or in another role (e.g., official, volunteer coach)
Pice	6 st	 Program is low cost Administrators are knowledgeable of grants available to AWD You can do specific things to lower costs, for example: If you need more coaches, get the senior athletes in your program (or the city) to volunteer and work with athletes who either need more support or who are learning introductory skills Collaborate with the facility to get reduced rates
Partnersh p	Disability Sport Organizations	 Research and develop (in)formal partnerships with local and provincial disability sport organizations These organizations can help you connect with resources needed to feel confident when working with people with disabilities
		• Reach out to other programs in your local area to find out if they are offering para programming and to find

In the Construction of the Construction of

Alberta Para Athletics Network Map

Connect with the Alberta Para Athletics Community!

<u>Main stream Sports</u> <u>Organiz atio ns</u>

- <u>ATHLETICS CANADA</u> (Western Canada Recruiter)
 - Program and coach contacts
- National classification information
- Program and coach contacts
- Event schedule

<u>ATHLETICS ALBERTA</u>

- Classification information
- Equipment (seated throws chair)
- ALBERTA SCHOOLS' ATHLETIC ASSOCIATION
 - School track team information
 - Equipment available (wheelchair racers and rollers)

<u>Mullia bly Sport</u> <u>Organizab ns</u>

- PARALYMPIC SPORT ASSOCIATION
 - Access to racing chairs
 - Volunteers
- THE STEADWARD CENTRE FOR PERSONAL AND PHYSICAL ACHIEVEMENT
 - Coaching support
 - Volunteers
 - Equipment
 - Coach education
 - Adapted physical activity support

<u>Dis abt y-specf ic Sport</u> <u>Organiz atio ns</u>

- ALBERTA SPORT AND RECREATION ASSOCIATION FOR THE BLIND
 - Coaching and disability support
- WHEELCHAIR SPORTS ALBERTA
 - Grants (\$500 to \$2000)
 - Equipment (race chairs)
 - ALBERTA DEAF SPORTS ASSOCIATION
 - Disability support
 - Equipment

Coach Contacts

- <u>STEADWARD CENTRE'S PARA ATHLETICS COACH</u>
 - Practice support
 - Local connection support
 - <u>CALTAF'S PARA ATHLETICS COACH</u>
 - Practice support
 - Local connection support

- ALBERTA CEREBRAL PALSY SPORT ASSOCIATION
 - Disability support
 - SPECIAL OLYMPICS ALBERTA
 - Programs for people with intellectual disabilities




P ara Athe tc s P ogram Connect" Facebook Group Get in on the conversation!



"Para Athletics Program Connect" Facebook Group is a Facebook page, created by the Steadward Centre, that is meant to serve as a community of practice for all para athletics community discussion and questions.

Click the Facebook logo to join the group to learn about para athletics coaching, programs, events, and more about how to become para ready!





Government of Alberta (2006). A Profile of Albertans with Disabilities: A compilation of information from national data sources. Retrieved from: http://www.assembly.ab.ca/lao/library/egovdocs/2006/als/164878.pdf.

Government of Canada (2006). Policy on sport for persons with a disability. Ottawa, ON: Queen's Printer. Retrieved from http://canada.pch.gc.ca/eng/1414513635858/1414513676681.

Hall, M., Andrukow, A., Barr, C., Brock, K., De Wit, M., Embuldeniya, D., & Stowe, S. (2003). The capacity to serve. A Qualitative Study of the Challenges Facing Canada's Nonprofit and Voluntary Organizations. Toronto, ON. Canadian Centre for Philanthropy.

Howe, PD (2007). Integration of Paralympic Athletes into Athletics Canada. International Journal of Canadian Studies / International Review of Canadian Studies , (35), 133-150. https://doi.org/10.7202/040767ar.

Jeanes, R., Spaaij, R., Magee, J., Farquharson, K., Gorman, S., & Lusher, D. (2018). 'Yes we are 19 inclusive': Examining provision for young people with disabilities in community sport 20 clubs. Sport Management Review, 21, 38-50. doi:10.1016/j.smr.2017.04.001.

Kitchin, P. J., & Crossin, A. (2018). Understanding which dimensions of organisational capacity support the vertical integration of disability football clubs. Managing Sport and Leisure, 23(1-2), 28-47.

Konoval, T. (May, 2019). Building Parasport Capacity in Alberta. The Science of Wheelchair Sport: Presented by Rehabtronics. University of Alberta. Edmonton, Alberta, Canada.

Konoval, T., O'Rourke, J., Bundon, A., & Lawson, S. (September, 2019) Moving Beyond the 3%: Building the Paralympic Pathway through Community-Based Research. VISTA 2019: International Paralympic Committee. Amsterdam, Netherlands.

Konoval, T., & Peers, D. (March, 2017). Moving Towards Inclusion? The Case of Athletics in Canada. Adapted Physical Activity Symposium. Calgary, Alberta.

Northway, R. (1997). Integration and inclusion: Illusion or progress in services for disabled people. Social Policy and Administration, 31, 157-172. doi:10.1111/1467-9515.00046.

Peers, D., Konoval, T., & Marsh, R. (June, 2018) Mobilizing Discourse Analysis for Change: The case of relative parasport absence in the digital traces of Canada's 'integrated' sport system. International Conference on Qualitative Research in Sport and Exercise. Vancouver, British Columbia.

Peers, D., Konoval, T., & Marsh, R. (2019). (Un)imaginable (para-)athletes: A discourse analysis of athletics websites in Canada. Adapted Physical Activity Quarterly.

Steadward, R. D., & Peterson, C. J. (1997). Paralympics: Where heroes come. Edmonton, AB. One Shot Holdings.

Steadward, R. D. (1996). Integration and sport in the Paralympic movement. Sport Science 20 Review, 5, 26-41.

Weiner, B. J. (2009). A theory of organizational readiness for change. Implementation science, 4(1), 67.



CONTACT

Jessica Ferguson Athlete Development Coordinator The Steadward Centre 1-670 Van Vliet Complex University of Alberta

ACKNOWLEDGEMENTS

Tim Konoval (University of Alberta)
Maegan Ciesielski (The Steadward Centre)
Erin Jackson (The Steadward Centre)
Kim Cousins (Calgary Track and Field Athletic Association)
Jennifer Brown (Calgary Track and Field Athletic Association)

Edmonton, Alberta

Canada T6G 1P7

Jessica1@ualberta.ca

780-248-1981

Nora Johnston (Centre for Active Living)

2001 Edmonton Athletics Legacy Foundation

CITATION

Konoval, T., Leo, J., & Ferguson, J. (2019). Becoming Para Ready: A Resource to Help Club and School Athletics Programs Support More Effective Integration. Edmonton, AB.

www.ualberta.ca/steadward-centre